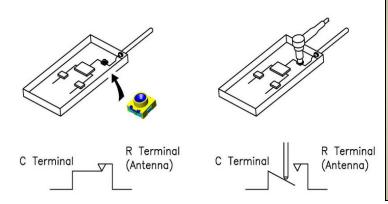
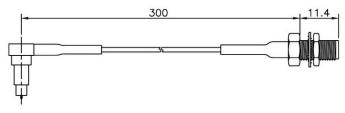


To meet the rigorous reliability demanded by smartphones and mobile IT devices, a RF switch is typically installed on the main PCB as a contact port for assurance testing. Driven by economy of scale and standardization, only a handful of de facto brands occupy 95%+ of the market share of the RF switch: Murata SWD/SWF series, Murata SWG series, Hirose MS-180 series. As this RF-antenna circuit test becomes a must for production and field service, the demand calls for a test probe device (usually in cable assembly form) that is reliable, durable and easy to use. Sunridge TP series offers a complete line of "Test Probe to SMA" cable to fulfill this requirement.



(S)

Typical Test Probe to SMAJB Cable Assembly




Standard configuration: Cable Assy, Test Probe to SMA Bulkhead, 1.35mm OD cable x 300mm. TP faces down and D-flat of SMA thread faces up as illustrated. Washer and Nut attached with SMA, unless otherwise specified.

Build to order in a quick turn around - Cable length and type and RF connector fitting can be specified by customers.



As shown: Test probe cable assembly, MS-180-TPL to SMA, for RF switch Hirose P/N MS-180



Features

- Complete test probe line for Murata SWD or SWF and, SWG, Hirose MS-180 series of RF switch.
- Option in height and engagement force to fit application and to accommodate test-bench setups.
- 1.35mm OD cable RG178 performance grade, with routing flexibility.
- TP- SMA adapter available to convert TP contact tip to SMA Jack, which can be connected to a network analyzer - for calibration measurement or zero-in of the test-probe cable assembly.



Versatile selection for RF switch types and test-equipment setups

(dimension: mm)

Specialist in Interconnect Solutions

• <u>www.sunridgecorp.com</u>

Sunridge Corporation

USA Headquarters: 1-626-535-1780 Taiwan Operations: 886-2-2906-2119 E-mail: <u>sales@sunridgecorp.com</u> 1

S

Product Selection Guide, Murata & Hirose to Sunridge P/N Cross Reference						
RF Switch Type & Mfgr P/N	Mfgr Test Probe Ref P/N	Sunridge TP Code		Sunridge P/N - Standard 300 mm length with SMAJB	Sunridge P/N for TP-SMA Adapter	
Murata SWD, MM8430-2610	MXHS83QE3000	SWD-TP	7.4 x 7.4, 15.2 HT	SWD-TP-300-SMAJB201	SWDTP-SMAJ	
		SWD-TPL	7.4 x 7.4, 11.2 HT	SWD-TPL-300-SMAJB201		
Murata SWF, MM8130-2610	MXHS83QE3000	SWD-TP	7.4 x 7.4, 15.2 HT	SWD-TP-300-SMAJB201	SWDTP-SMAJ	
		SWD-TPL	7.4 x 7.4, 11.2 HT	SWD-TPL-300-SMAJB201		
Murata SWG, MM8030-2610	MXHQ87WA3000	SWG-TP	7.4 x 7.4, 15.6 HT	SWG-TP-300-SMAJB201	N/A	
		SWG-TPL	4.0 x 4.5. 10.0 HT	SWG-TPL-300-SMAJB201		
Murata SWH, MM8930-2600	MXHQ87PA3000	SWH-TP	4.9 x 5.9, 15.7 HT	SWH-TP-300-SMAJB201	N/A	
Hirose MS180, PN MS-180	MS-180-088LP-H1	MS-180-TP*	8.4 x 8.4, 22.1 HT	MS-180-TP-300-SMAJB201	MS180TP-SMAJ	

5.0 x 4.2, 15.0 HT

*MS-180-TP features little insertion force, and is suitable for manual and low volume bench test.

MS-180-040LP-H3

*Note for TP code: TP, for standard profile; TPL, for low profile.

P/N Designation:

- LLL - SMAJB201

] : Sunridge TP code LLL: cable length (in mm) e.g., LLL = 300 means 300 mm; LLL = 095 means 95 mm.

E.g., P/N SWG-TP-300-SMAJB201 (standard configuration) -Cable assy, SWG Test Probe to SMA Jack Bulkhead, 1.35MM OD cable x 300 mm length.

Build to spec in a quick turnaround: Cable length and type and RF connector fitting can be specified by customers.

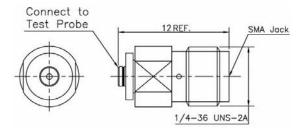
MS-180-TPL

TP-SMA Adapter

A converter from TP contact tip to SMA Jack fitting, which can readily connect to network analyzer - for calibration measurement or zero-in of the test-probe cable assembly.

P/N SWDTP-SMAJ: Adapter for SWD-TP and SWD-TPL test probes (for Murata SWD & SWF series)

P/N MS180TP-SMAJ: Adapter for MS-180-TP and MS-180-TPL test probes (for Hirose MS-180 series)



MS-180-TPL-300-SMAJB201

LLL



Form factor comparison among Sunridge TP devices and mating RF-Switch types

/ww.sunridgecorp.com						

unridge Corporation USA Headquarters: 1-626-535-1780 Taiwan Operations: 886-2-2906-2119 E-mail: sales@sunridgecorp.com

Specialist in Interconnect Solutions

(dimension: mm)

S

S

11.4